

EFECTIS ERA AVRASYA

Fire Test Laboratory



CLASSIFICATION OF FIRE RESISTANCE PERFORMANCE IN							
	ACCORDANCE WITH EN 13501-2:2023						
Sponsor	: PROMAST KİMYA SAN. TİC. A.Ş. Ovacık Mah. Hacıoğlu Sk. No: 21 B/0, Başiskele Kocaeli/TURKIYE						
Prepared by	: EFECTIS ERA AVRASYA Test ve Belgelendirme A.Ş. Dilovası OSB 5. Kısım Fırat Caddesi No: 18 Dilovası, Kocaeli/TURKIYE						
Product name	: Insulated Firestop Joint System (Fire Foam B1, Fireseal B1 and Acryseal-FR B1)						
Classification report no.	: EEA – 21 – 176 – Rev1						
lssue number	: 1/2						
Date of issue	: 02.07.2024						

This classification report supersedes the report "EEA-21-176".

This report consists of 16 pages and may only be used or reproduced in its entirety.



1. INTRODUCTION

This classification report defines the classification in accordance with the procedures given in EN 13501-2:2023, assigned to Insulated Firestop Joint System (Fire Foam B1, Fireseal B1, Acryseal-FR B1).

2. DETAILS OF CLASSIFIED PRODUCT

2.1. General

Insulated Firestop Joint Systems (Fire Foam B1, Fireseal B1, Acryseal-FR B1) are fully described below.

2.2. Description

Product identification: Insulated Firestop Joint Systems (Fire Foam B1, Fireseal B1, Acryseal-FR B1)

Manufacturer	: PROMAST KİMYA SAN. TİC. A.Ş. Ovacık Mah. Hacıoğlu Sk. No: 21, B/0, Başiskele, Kocaeli/TURKIYE
Sponsor of test	: PROMAST KİMYA SAN. TİC. A.Ş. Ovacık Mah. Hacıoğlu Sk. No: 21, B/0, Başiskele, Kocaeli/TURKIYE

2.3. Construction

Insulated firestop joint system (Fire Foam B1, Fireseal B1 and Acryseal-FR B1)were filled into the joints of aerated concrete-aerated concrete wall system.

The supporting construction was supplied by the test laboratory (Efectis Era Avrasya) and consisted of aerated concrete blocks which have a nominal gross dry density of 450 kg/m³ and thickness of 200 mm.

- ➤ Joints:
- Aerated concrete horizontal joints:
 - Joint width: 20 mm, 20 mm, 20 mm, 10 mm.
- Aerated concrete vertical joints:
 - Joint width: 30 mm, 20 mm, 20 mm, 20 mm, 20 mm, 10 mm, 10 mm, 10 mm, 10 mm, 20 mm, 30 mm, 10 mm, 30 mm, 20 mm.



2.4. Components

2.4.1.Specimen 1

Joint was filled with "Fireseal B1" a depth of 20 mm and "Stone wool" a depth of 20 mm at exposed side, "Fireseal B1" a depth of 20 mm and "Stone wool" a depth of 20 mm at unexposed side and with "Fire Foam B1" a depth of 120 mm between these products.

2.4.2.Specimen 2

Joint was filled with "Acryseal-FR B1" a depth of 20 mm at exposed side, "Acryseal-FR B1" a depth of 20 mm at unexposed side and with "Fire Foam B1" a depth of 160 mm between two products.

2.4.3.Specimen 3

Joint was filled with "Fireseal B1" a depth of 20 mm at exposed side, "Fireseal B1" a depth of 20 mm at unexposed side and with "Fire Foam B1" a depth of 160 mm between two products.

2.4.4.Specimen 4

Joint was fully filled with "Fire Foam B1".

2.4.5.Specimen 5

Joint was filled with "Fireseal B1" a depth of 20 mm and "Stone wool" a depth of 30 mm at exposed side, "Fireseal B1" a depth of 20 mm and "Stone wool" a depth of 30 mm at unexposed side and with "Fire Foam B1" a depth of 100 mm between these products.

2.4.6.Specimen 6

Joint was filled with "Acryseal-FR B1" a depth of 20 mm at exposed side, "Acryseal-FR B1" a depth of 20 mm at unexposed side and with "Fire Foam B1" a depth of 160 mm between two products.

2.4.7.Specimen 7

Joint was filled with "Fireseal B1" a depth of 20 mm at expose side, "Fireseal B1" a depth of 20mm at unexposed side and with "Fire Foam B1" a depth of 160 mm between two products.

2.4.8.Specimen 8

Joint was filled with "Acryseal-FR B1" a depth of 20 mm and "Stone wool" a depth of 20 mm at exposed side, "Acryseal-FR B1" a depth of 20 mm and "Stone wool" a depth of 20 mm at unexposed side and with "Fire Foam B1" a depth of 120 mm between these products.

2.4.9.Specimen 9

Joint was filled with "Acryseal-FR B1" a depth of 20 mm and "Stone wool" a depth of 20 mm at exposed side, "Acryseal-FR B1" a depth of 20 mm and "Stone wool" a depth of 20 mm at unexposed side.

2.4.10. Specimen 10

Joint was filled with "Fireseal B1" a depth of 10 mm at exposed side, "Fireseal B1" a depth of 10 mm at unexposed side and with "Fire Foam B1" a depth of 180 mm between two products.



2.4.11. Specimen 11

Joint was filled with "Acryseal-FR B1" a depth of 10 mm at exposed side, " Acryseal-FR B1" a depth of 10 mm at unexposed side and with "Fire Foam B1" a depth of 180 mm between two products.

2.4.12. Specimen 12

Joint was filled with "Fireseal B1" a depth of 10 mm at exposed side, "Fireseal B1" a depth of 10 mm at unexposed side and "Polyethylene seal" a depth of 15 mm placed at both sides.

2.4.13. Specimen 13

Joint was fully filled with "Fire Foam B1".

2.4.14. Specimen 14

Joint was fully filled with "Fire Foam B1".

2.4.15. Specimen 15

Joint was fully filled with "Fire Foam B1".

2.4.16. Specimen 16

Joint was filled with "Acryseal-FR B1" a depth of 10 mm at exposed side, "Acryseal-FR B1" a depth of 10 mm at unexposed side and "Polyethylene seal" a depth of 15 mm placed at both sides.

2.4.17. Specimen 17

Joint was filled with "Acryseal-FR B1" a depth of 20 mm at exposed side, "Acryseal-FR B1" a depth of 20 mm at unexposed side and with "Fire Foam B1" a depth of 160 mm between two products.

2.4.18. Specimen 18

Joint was filled with "Fireseal B1" a depth of 20 mm and "Stone wool" a depth of 20 mm at exposed side, "Fireseal B1" a depth of 20 mm and "Stone wool" a depth of 20 mm at unexposed side.

- Type: Fire Foam B! Fire resistant polyurethane based B1 foam
 Density: 28-32 kg/m³
- Type: Fireseal B1 notral based silicone
- Density: 1,26 g/lt
 Type: Acrysed-ER B1 acry
- Type: Acryseal-FR B1 acrylic based sealent
 Density: 1,52 g/ml
- Type: Stone wool
 Density: 70 kg/m³
- Type: Polyethylene seal

 Density: 25-30 kg/m³
 Length of joints: 900 mm.



FIRE RESISTANCE CLASSIFICATION REPORT

Gap width/depth	Orientation
20/200 mm	Horizontal
20/200 mm	Horizontal
20/200 mm	Horizontal
10/200 mm	Horizontal
30/200 mm	Vertical
20/200 mm	Vertical
10/200 mm	Vertical
20/200 mm	Vertical
30/200 mm	Vertical
10/200 mm	Vertical
30/200 mm	Vertical
20/200 mm	Vertical
	20/200 mm 20/200 mm 20/200 mm 10/200 mm 20/200 mm 20/200 mm 20/200 mm 20/200 mm 10/200 mm 10/200 mm 10/200 mm 20/200 mm 30/200 mm 30/200 mm

See figure 1-9 for joint locations.



3. REPORTS AND RESULTS IN SUPPORT OF CLASSIFICATION

3.1. Reports

Name of laboratory	Name of sponsor	Test report ref no.	Test Method		
EFECTİS ERA AVRASYA TEST VE BELGELENDİRME A.Ş.	PROMAST KİMYA SAN. TİC. A.Ş.	RFTR21254	EN 1366-4:2021		

3.2. Results

	Criteria						
Specimen No.	Integrity, (E) – Cotton pad – Flames longer than 10 sec.	Insulation, (I) – Maximum temperature					
Specimen 1	N.A-N.	Ν					
Specimen 2	N.A-N.	N					
Specimen 3	N.A-N.	N					
Specimen 4	N.A-N.	N					
Specimen 5	N.A-N.	N					
Specimen 6	N.A-N.	N					
Specimen 7	N.A-N. N						
Specimen 8	N.A-N. N						
Specimen 9	N.A-N.	N					
Specimen 10	N.A-N.	N					
Specimen 11	N.A-N.	Ν					
Specimen 12	N.A-N.	N					
Specimen 13	N.A-N.	N					
Specimen 14	249 th minute	*					
Specimen 15	138 th minute	*					
Specimen 17	N.A-N.	N					
Specimen 18	N.A-N.	N					



4. CLASSIFICATION AND FIELD OF APPLICATION

4.1. Reference of classification

This classification has been carried out in accordance with clause 7.5.8 of EN 13501-2:2023

4.2. Classification

Insulated Firestop Joint Systems (Fire Foam B1, Fireseal B1, Acryseal-FR B1) are classified according to the following combinations of performance parameters and classes as appropriate:

FIRE RESISTANCE CLASSIFICATION				
Specimen reference	Classification			
1	E240 -EI240 - T - X - W20			
2	E240 -EI240 - T - X - W20			
3	E240 -EI240 - T - X - W20			
4	E240 -EI240 - T - X - W10			
5	E240 -EI240 - V - X - W30			
6	E240 –EI240 – V – X – W20 to W30			
7	E240 -EI240 - V - X - W20			
8	E240 -EI240- V - X - W20			
9	E240 -EI240 - V - X - W20			
10	E240 -EI240 - V - X - W10			
11	E240 -EI240 - V - X - W10			
12	E240 -EI240 - V - X - W10			
13	E240 –EI240 – V – X – W10 to W20			
14	E240 –EI240 – V – X – W10 to W20			
15	E120 –EI120 – V – X – W30			
16	E240 -EI240 - V - X - W10			
17	E240 –EI240 – V – X – W20 to W30			
18	E240 -EI240 - V - X - W20			



The classes obtained for the linear joint seals are specified by the letters indicating the test conditions as given in table below:

Test conditions	Designation		
Specimen orientation:			
 Horizontal supporting construction 	H		
 Vertical supporting construction – vertical joint 	V		
 Vertical supporting construction – horizontal joint 	Т		
Movement capability:			
No movement	Х		
Movement induced (in %)	M000		
Type of splices:			
Manufactured	M		
Field	Ę		
Both manufactured and field	B		
Joint widths range (in mm)	W00 to 99		

4.3. Field of application

4.3.1. General

This report details the method of construction, the test conditions and the results obtained when the specific elements of construction described herein was tested following the procedure outlined in EN 1363-1:2020, and when appropriate EN 1363-2:1999. Any significant deviation with respect to size, constructional details, load stresses, edge or end conditions other than those allowed under the field of direct application in the relevant test method is not covered by this report

4.3.2. Orientation

The possible orientation and the scope of application are defined in EN 1366-4:2021 and Table 3. According to the table the specimens was tested orientation which means the scope of application is B.

Tested Orientation	Application			
A	A, C, E ^a			
<u>B</u>	<u>B</u>			
D C, D				
• Orientation E will only be covered by test orientation A if shear movement was chosen and one face of the joint was fixed and the other face was moved.				



Key

- A linear joint in a horizontal test construction
- B vertical linear joint in a vertical test construction
- C horizontal linear joint in a vertical test construction
- D horizontal wall joint abutting a floor, ceiling or roof
- E horizontal floor joint abutting a wall

4.3.3. Supporting construction

Aerated concrete blocks with a nominal gross dry density of 450 kg/m³, having a thickness of at least 200 mm.

4.3.4. Seal position

Test results are valid only for the position in which the product was tested.

4.3.5. Mechanically induced movement

The movement capability of the linear joint seal is not allowed to exceed \pm 7,5 % due to be tested without mechanically induced movement.



FIRE RESISTANCE CLASSIFICATION REPORT



4. LIMITATIONS

This classification report does not represent any type approval or certification of the product. This report is initially valid until **2nd July 2029** providing that no significant modifications are made in technical specification of the specimen and related test and classification standards.

Prepared: Approved: e-signed e-signed Tolga YAZICI Ali BAYRAKTAR Person in charge of tests Laboratory Manager



5. **DRAWINGS**

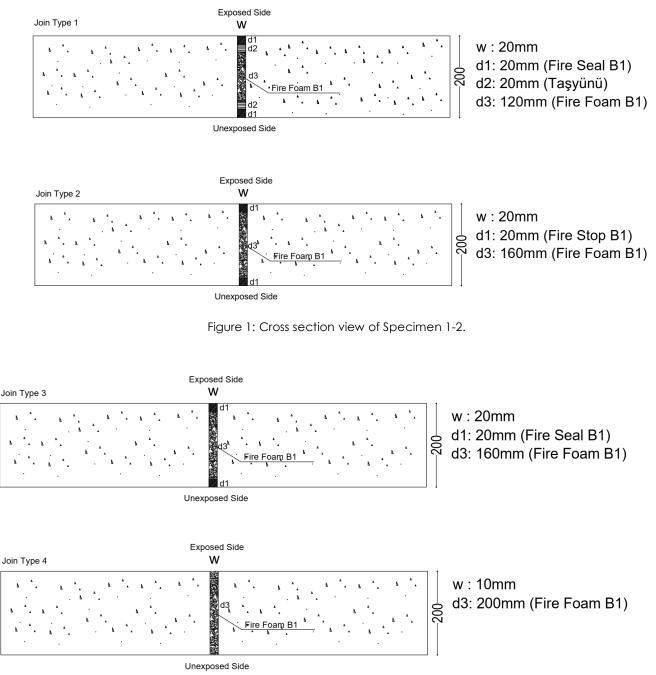
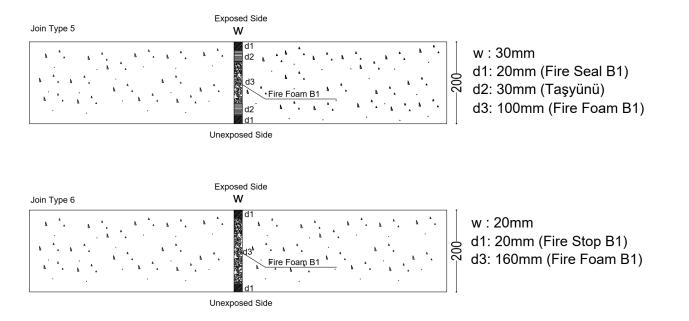
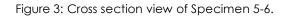


Figure 2: Cross section view of Specimen 3-4.







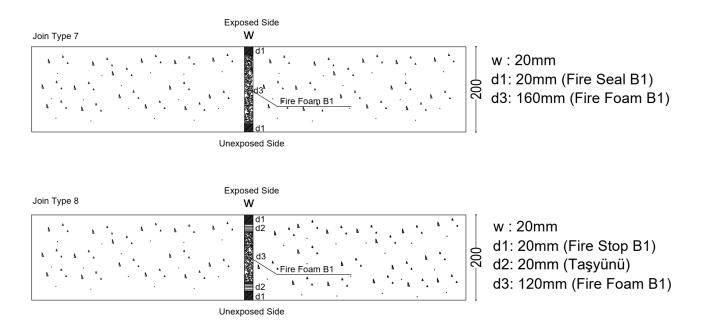


Figure 4: Cross section view of Specimen 7-8.



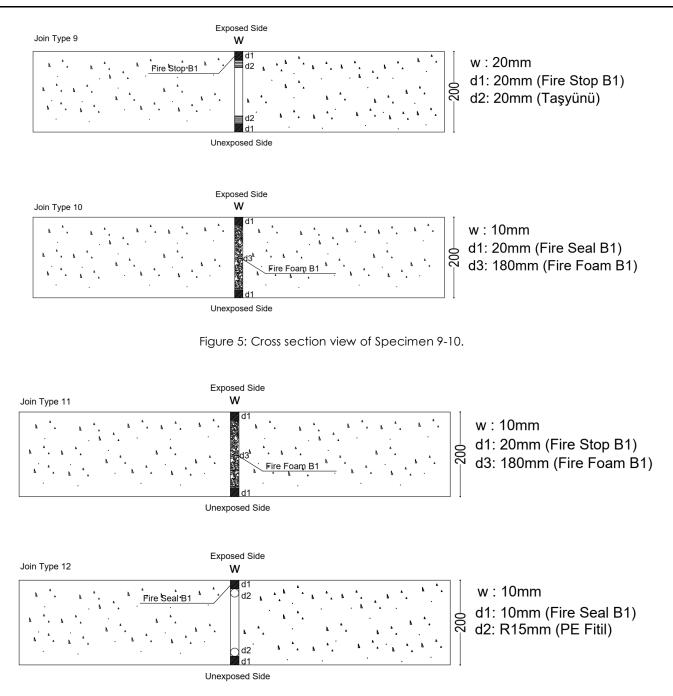


Figure 6: Cross section view of Specimen 11-12.



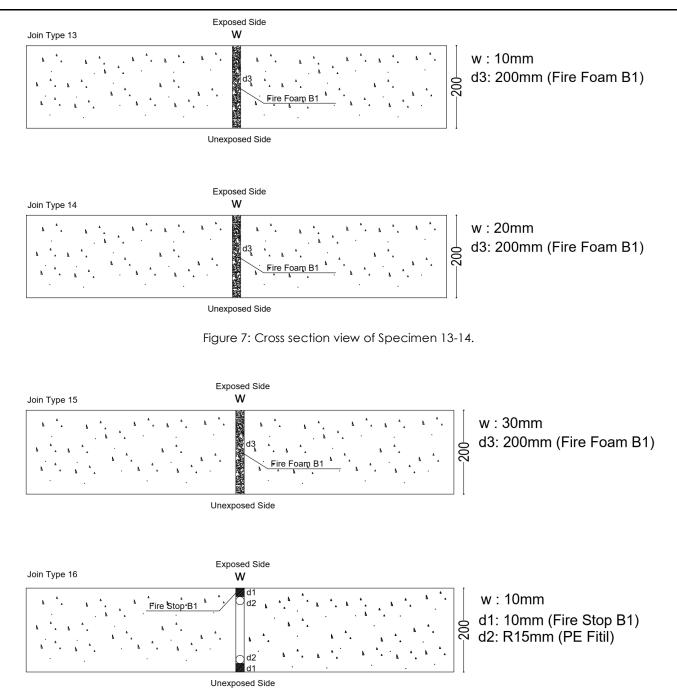

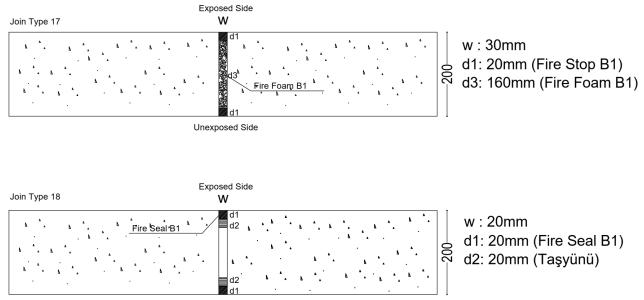


Figure 8: Cross section view of Specimen 15-16.







Unexposed Side

Figure 9: Cross section view of Specimen 17-18.



FIRE RESISTANCE CLASSIFICATION REPORT

Wall Thickno mm	ess Tested Product	Joint No	Position	Joint Width w (mm)	Joint Depth d1 (mm)	Backer Rod (Exposed Side) d2 (mm)	Joint Depth d3 (mm)	Backer Rod (UnExposed Side) d2 (mm)	Joint Depth d1 (mm)
200	FireFoam B1	1	Horizontal	20	20 (FireSeal B1)	Stone wool (20mm*20mm)	120 (FireFoam B1)	Stone wool (20mm*20mm)	20 (FireSeal B1)
200	FireFoam B1	2	Horizontal	20	20 (FireStop B1)		160 (FireFoam B1)		20 (FireStop B1)
200	FireFoam B1	3	Horizontal	20	20 (FireSeal B1)		160 (FireFoam B1)		20 (FireSeal B1)
200	FireFoam B1	4	Horizontal	10			200		
200	FireFoam B1	5	Vertical	30	20 (FireSeal B1)	Stone wool (30mm*30mm)	100 (FireFoam B1)	Stone wool (30mm*30mm)	20 (FireSeal B1)
200	FireFoam B1	6	Vertical	20	20 (FireStop B1)		160 (FireFoam B1)		20 (FireStop B1)
200	FireFoam B1	7	Vertical	20	20 (FireSeal B1)		160 (FireFoam B1)		20 (FireStop B1)
200	FireFoam B1	8	Vertical	20	20 (FireStop B1)	Stone wool (20mm*20mm)	120 (FireFoam B1)	Stone wool (20mm*20mm)	20 (FireStop B1)
200	FireStop. B1	9	Vertical	20	20 (FireStop B1)	Stone wool (20mm*20mm)	120 (Gap)	Stone wool (20mm*20mm)	20 (FireStop B1)
200	FireFoam B1	10	Vertical	10	10 (FireSeal B1)		180 (FireFoam B1)		10 (FireSeal B1)
200	FireFoam B1	11	Vertical	10	10 (FireStop B1)		180 (FireFoam B1)		10 (FireStop B1)
200	FireSeal B1	12	Vertical	10	10 (FireSeal B1)	PE 15mm	150 (Gap)	PE 15mm	10 (FireSeal B1)
200	FireFoam B1	13	Vertical	10			200 (FireFoam B1)		
200	FireFoam B1	14	Vertical	20			200 (FireFoam B1)		
200	FireFoam B1	15	Vertical	30			200 (FireFoam B1)		
200	FireStop B1	16	Vertical	10	10 (FireStop B1)	PE 15mm	150 (Gap)	PE 15mm	10 (FireStop B1)
200	FireFoam B1	17	Vertical	30	20 (FireStop B1)		160 (FireFoam B1)		20 (FireStop B1)
200	FireSeal B1	18	Vertical	20	20 (FireSeal B1)	Stone wool (20mm*20mm)	120 (Gap)	Stone wool (20mm*20mm)	20 (FireSeal B1)

Figure 10: Specimen application details